Sponsorship Registration, Payment, &

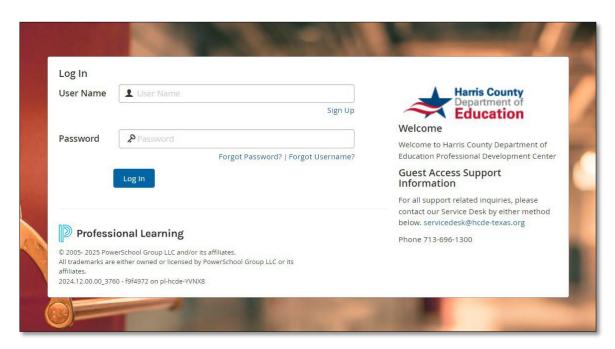
Invoice Management

Professional Learning Instructional Guide

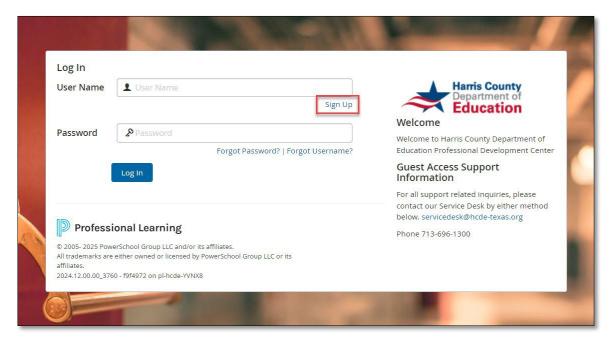


Professional Learning Account Creation

1. Navigate to https://hcde.pl.powerschool.com/ia/empari/login/guest

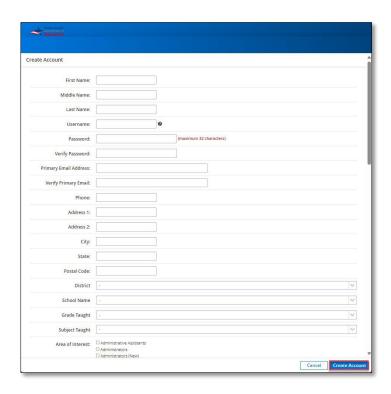


2. Click "Sign Up"

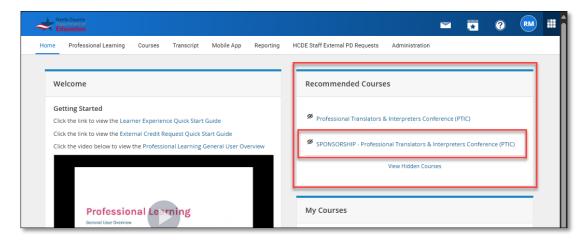




3. Complete the account creation form and click "Create Account"

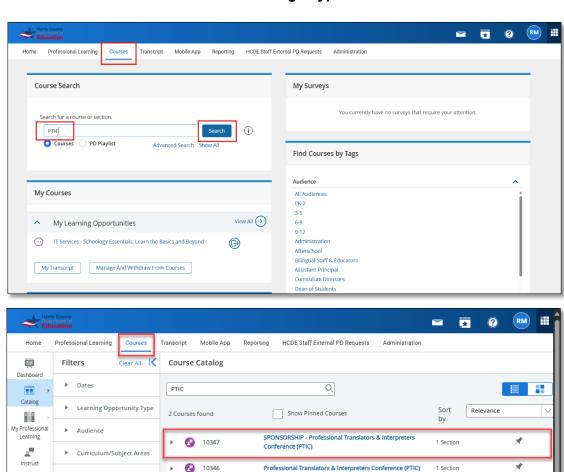


- 4. Once logged in, search for one of the following in the **Recommended Courses** Channel:
 - SPONSORSHIP Professional Translators & Interpreters Conference (PTIC)





You can also search in the Course Catalog – type "PTIC" to find the event:



Mode of Interaction

▶ Topics

▶ Credits

Ratings

▶ Instructor

Competencies

1-2 of 2 Results

₽/ Build

 \checkmark

X

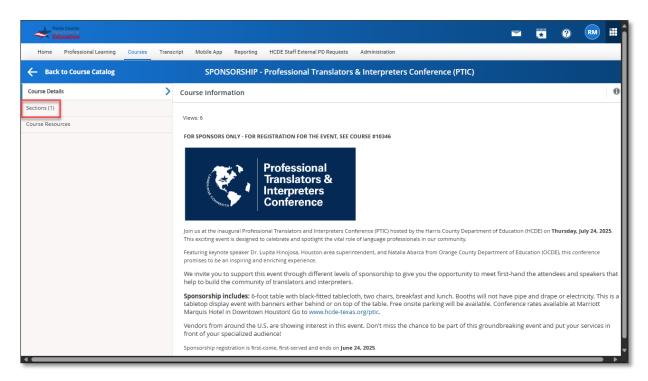
Ö

ıllı

Reporting



5. Click the **title of the conference** to review the details, and then click "**Sections (1)**" to register:

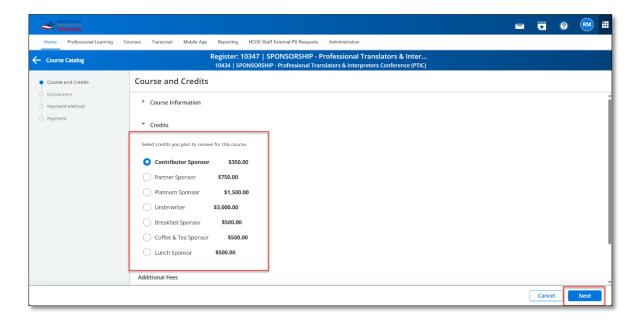


6. Click "Register"

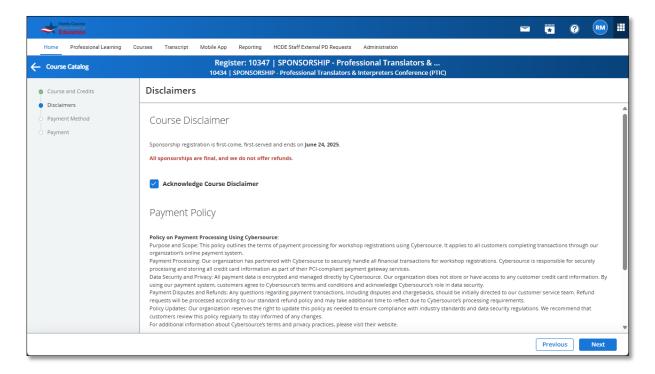




7. Select the appropriate registration or credit type for the workshop and click "Next"

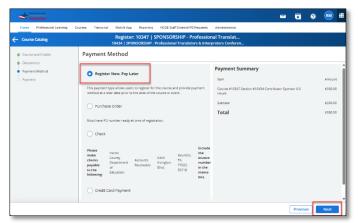


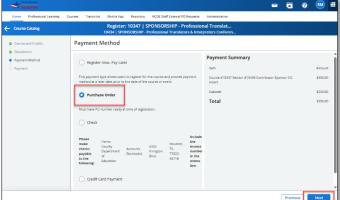
8. Acknowledge the disclaimer by checking the box and clicking "Next"

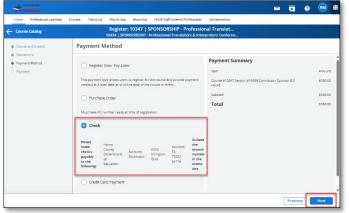


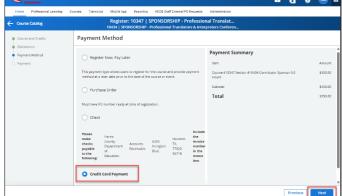


9. Select the payment method to be used and click "Next"











Payment Method Options:

Register Now, Pay Later

Allows users to register for the course and provide a payment method at a later date, before the date of the course or event. Registrants will need to log back into their accounts to make the final payment before the day of the event.

Purchase Order

This payment type allows users to register for the course and provide purchase order information at the time of registration.

Make checks payable to the following:

Harris County Department of Education Accounts Receivable 6300 Irvington Blvd Houston, TX, 77022

Include the invoice number in the memo line.

Check

Make checks payable to the following:

Harris County Department of Education Accounts Receivable 6300 Irvington Blvd Houston, TX, 77022

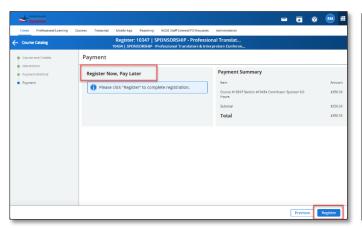
Include the invoice number in the memo line.

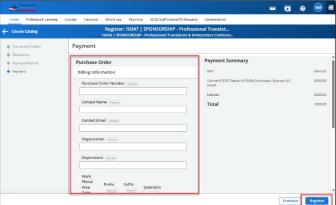
• Credit Card Payment

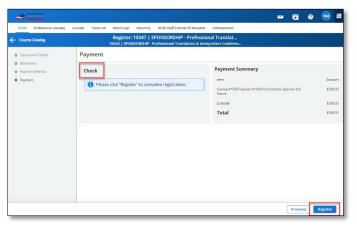
This payment type allows users to register for the course and provide credit card payment at the time of registration.

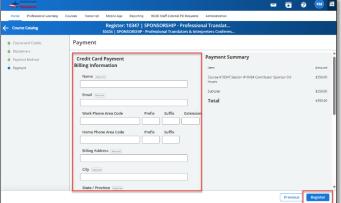


10. Complete payment details and click "Register"



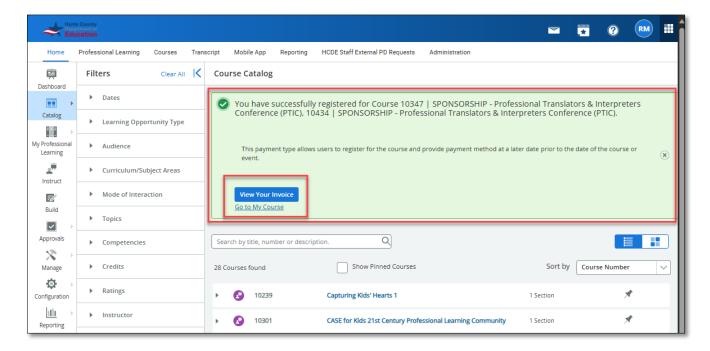








11. Review the green confirmation message at the top of the screen. Click "View Your Invoice" to submit and/or obtain an electronic receipt of your payment and registration, or "Go to My Course" to review the event description and details.



If you have questions about the conference or need technical assistance with registration and/or account creation, please contact the following:

Conference Contact Information

Marketing & Client Engagement

Lanette Gonzales-Tonsul, Coordinator lanette.gtonsul@hcde-texas.org (713) 696 – 2106

Technical Support Contact Information

IT Service Desk

servicedesk@hcde-texas.org (713) 696 – 1300